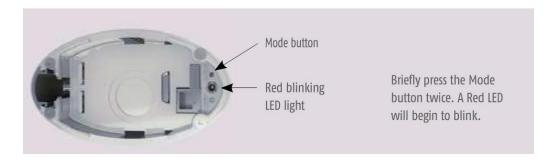
Glydea DCT Changing the Close Limits

Note: A small paper clip is required for pressing the Mode and Set buttons

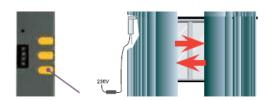
1. Enter Programming Mode



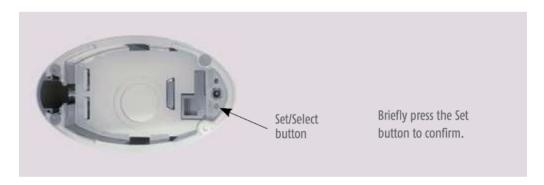
Press and hold the Mode button until the Green LED appears.



2. Set New Close Limit



Move the curtain to the new close limit.







3. Save New Close Limit



Press and hold the Mode button until the Red LED turns off. The close limit has been changed.



Flowchart for Changing the Close Limits

